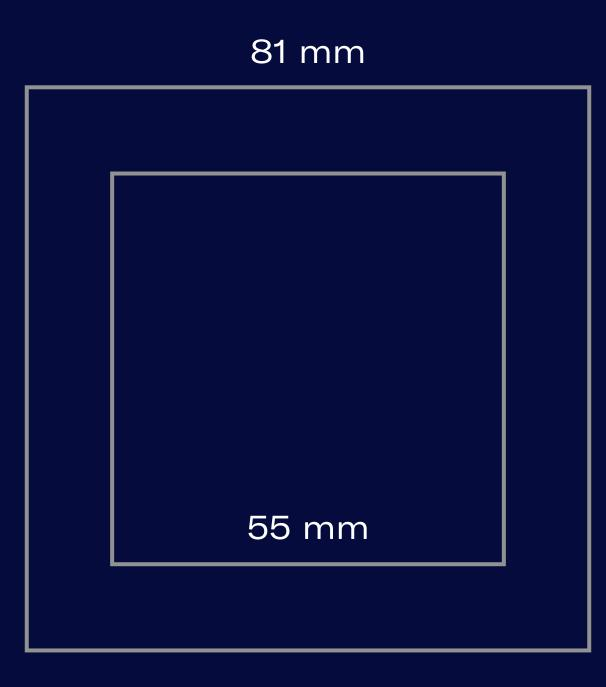

Mount Kelvin Lookbook







Gira E2



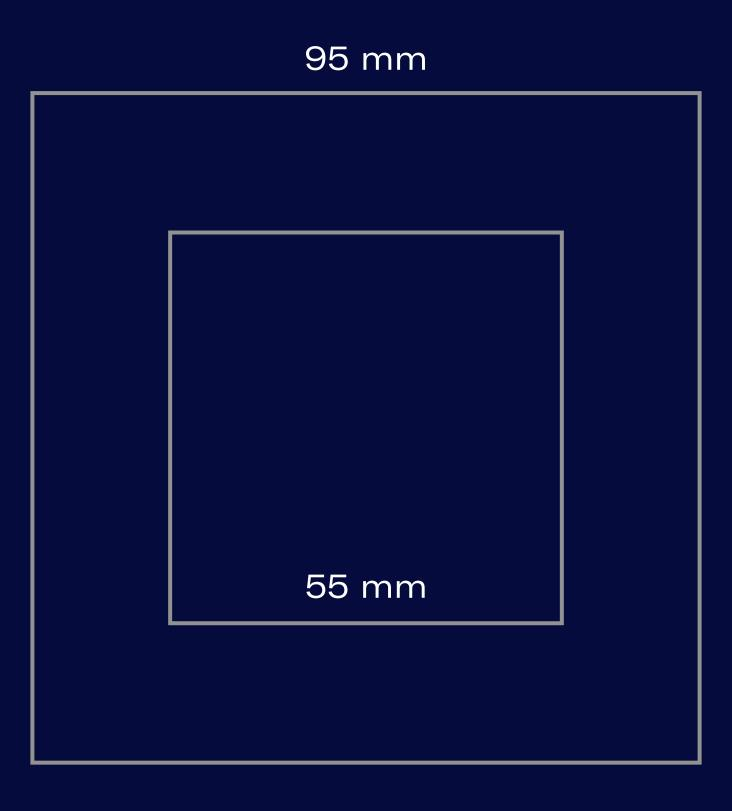
Frame Pure white glossy Switch Pure white glossy




Frame Anthracite Switch Anthracite




Switch Black matt Frame Black matt




Gira Esprit




Frame Aluminium bright gold Switch Anthracite




Frame Aluminium black Switch Anthracite



Frame Linoleum-Plywood blue Switch Pure white glossy




Frame Linoleum-Plywood light grey Switch Pure white glossy




Frame Linoleum-Plywood light brown Switch Pure white glossy



Frame Linoleum-Plywood dark brown Switch Pure white glossy



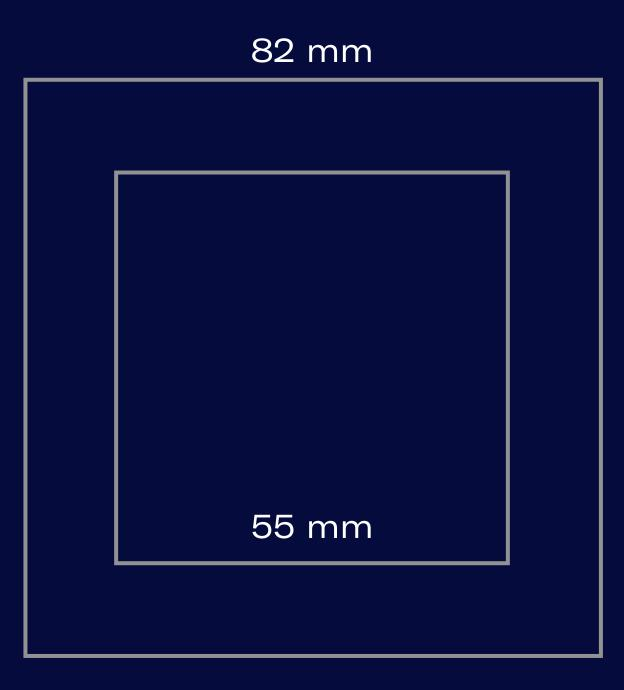
Frame Linoleum-Plywood red Switch Pure white glossy




Frame Linoleum-Plywood anthracite Switch Pure white glossy



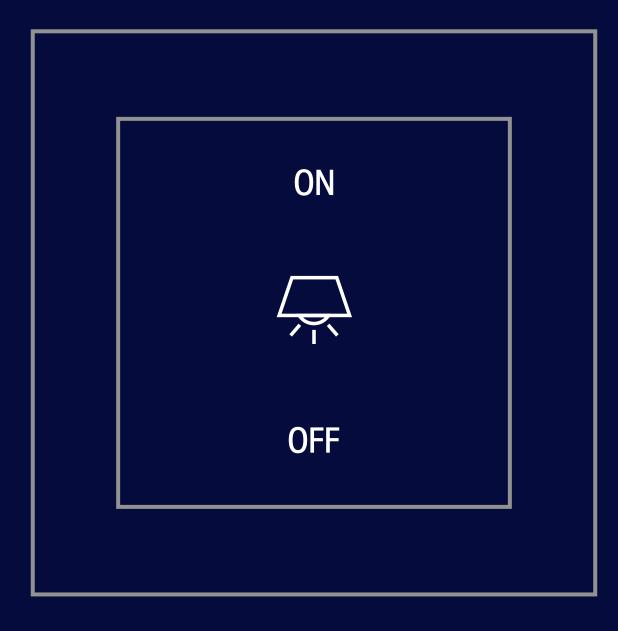
Linoleum-Plywood unites two natural materials which complement each other perfectly within one switch range. Both are sourced from renewable raw materials, are robust, have a variety of uses, and are popular among architects and owners.




Opus 55



Frame Pure white glossy Switch Pure white glossy



Switch prints



On-off plain



Bedside lamp on-off



All on - all off



Curtains open-close with icon



DND-MUR plain



DND-MUR with icon



Four scenes text



Four scenes icons



Four scenes icons with all off text



Four scenes icons with off text



Double bedside lamp on-off



Bedside lamp on-off with daytime - all off

A' Mount Kelvin